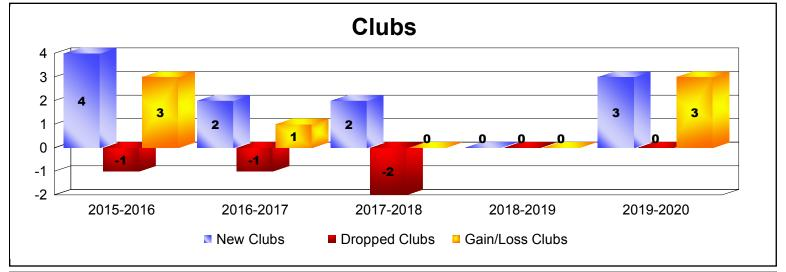
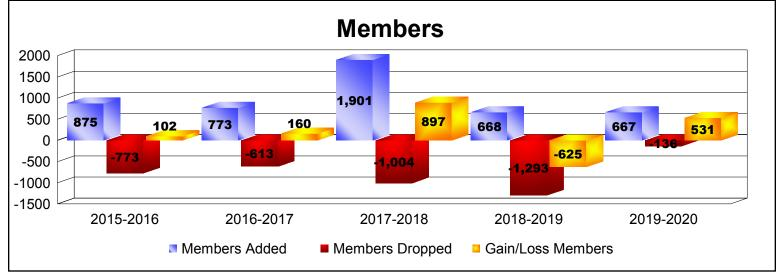
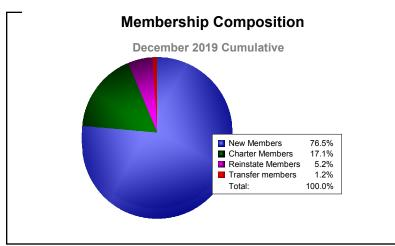
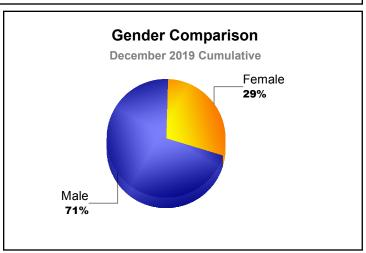
District 300C3 As of December 2019 Cumulative

Year	New Clubs	Dropped Clubs	Gain/ Loss Clubs	New Members	Charter Members	Reinstate Members	Transfer Members	Total Member Added	Total Members Dropped	Gain/ Loss Members
2015-2016	4	-1	3	660	145	45	25	875	-773	102
2016-2017	2	-1	1	632	95	30	16	773	-613	160
2017-2018	2	-2	0	1741	106	35	19	1901	-1004	897
2018-2019	0	0	0	609	9	39	11	668	-1293	-625
2019-2020	3	0	3	510	114	35	8	667	-136	531
Average	2	-1	1	830	94	37	16	977	-764	213









MBR0065 Page 1 of 1 1/6/2020 4:32:58AM